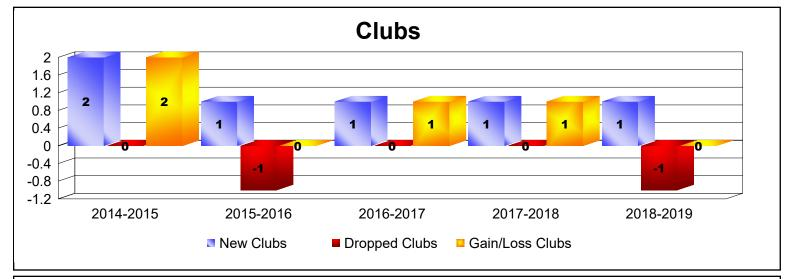
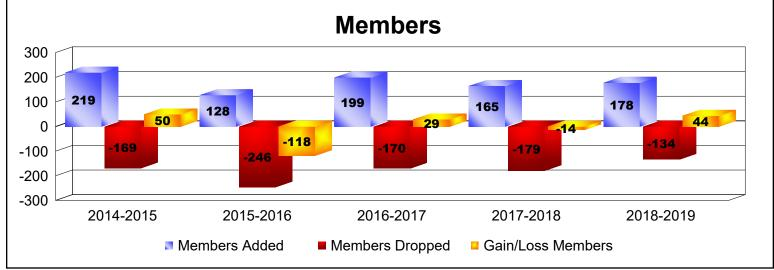
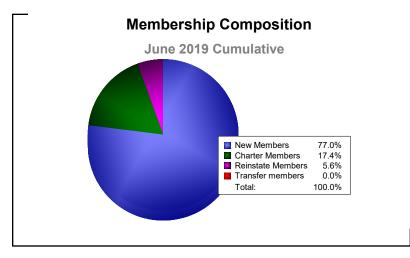
District 310 C

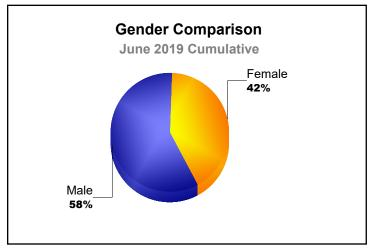
As of June 2019 Cumulative

Year	New Clubs	Dropped Clubs	Gain/ Loss Clubs	New Members	Charter Members	Reinstate Members	Transfer Members	Total Member Added	Total Members Dropped	Gain/ Loss Members
2014-2015	2	0	2	146	50	17	6	219	-169	50
2015-2016	1	-1	0	81	24	21	2	128	-246	-118
2016-2017	1	0	1	151	31	16	1	199	-170	29
2017-2018	1	0	1	128	27	8	2	165	-179	-14
2018-2019	1	-1	0	137	31	10	0	178	-134	44
Average	1	0	1	129	33	14	2	178	-180	-2









MBR0065 Page 1 of 1 10/23/2019 1:29:18PM